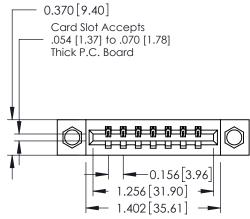
Mounting Option 07-M3-0.5 Metric Threaded Inserts



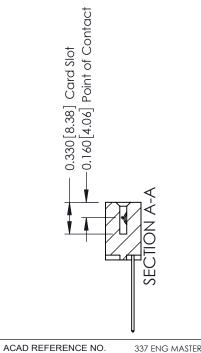
Contact Detail

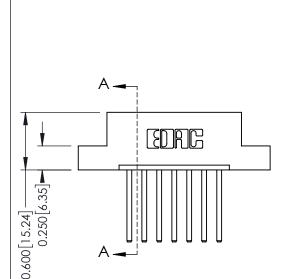
THIS IS A C.A.D. GENERATED DRAWING 544-Wire Wrap .050x.025(1.27x0.64) - Tail LG=.750(19.05)po not make manual revisions to master. .156 [3.96] Contact Spacing x .200 [5.08] Row Spacing



ISSUE NUMBER

ORIGINAL





See Accompanying Pages for:

- **Contact Bend Details**
- **Mounting Options**

337 / 387 Series Card Edge Connector Part Number: 387-007-544-107



EDAC INC TORONTO, ONTARIO CANADA

THESE DRAWINGS AND SPECIFICATIONS ARE THE PROPERTY OF EDAC INC., AND SHALL NOT BE REPRODUCED, OR COPIED OR USED AS THE BASIS FOR THE MANUFACTURE OR SALE OF APPARATUS WITHOUT WRITTEN PERMISSION.

| DRAWN: J.LEE | DATE: OCT. 06/09 | | |
|----------------|------------------|---------------|--|
| CHECKED: | DATE: | | |
| SCALE: NTS | SHEET | 1 OF 3 | |
| DRAWING NUMBER | | ISSUE | |
| 337 Assembly | | 1 | |



ISSUE NUMBER

ORIGINAL

1



| 337 / 387 Series Card Edge Connector Contact Bend Detail | | ACAD REFERENCE NO. | 337 ENG MASTER | |
|---|---|--------------------|------------------|---------------|
| | | DRAWN: J.LEE | DATE: OCT. 06/09 | |
| | | CHECKED: | DATE: | |
| TORONTO, ONTARIO CANADA | THESE DRAWINGS AND SPECIFICATIONS ARE THE PROPERTY OF EDAC INC.,AND SHALL NOT BE REPRODUCED,OR COPIED OR USED AS THE BASIS FOR THE MANUFACTURE OR SALE OF APPARATUS WITHOUT WRITTEN PERMISSION. | SCALE: NTS | SHEET | 2 OF 3 |
| | | DRAWING NUMBER | | ISSUE |
| | | 337 Assembly | | 1 |

