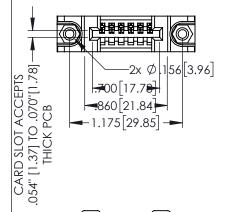
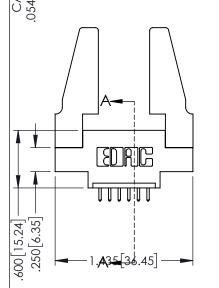
<u>Contact Dimensions:</u>
521-P.C. Tail .025 Sq.(0.64 Sq.) - Tail LG=.150(3.81)
.100 (2.54) Contact Spacing x .200 (5.08) Row Spacing

1





345/395 SERIES CARD EDGE CONNECTOR PART NUMBER: 395-006-521-688

YOUR CONNECTION TO QUALITY & SERVICE

DRAWN: R.STA.MO	NICA DATE:MAY.16/201
CHECKED:	DATE:
SCALE: 1:1	SHEET 1 OF 2
DRAWING NUMBE	R ISSUE
345-ENG-M.	ASTER 1

ACAD REFERENCE NO. 345-ENG-MASTER

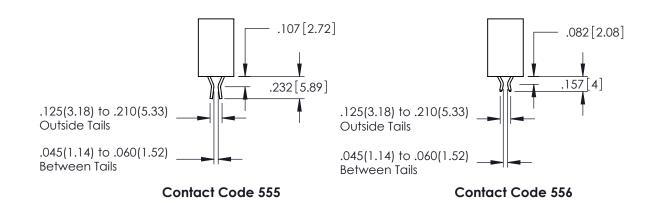
INSULATOR MATERIAL: THERMOPLASTIC PBT BLACK, UL 94V-0 CONTACT MATERIAL; COPPER TIN ALLOY

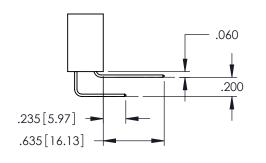
CONTACT PLATING: GOLD ON THE MATING AREA, TIN PLATING ON THE CONTACT TAILS, NICKEL UNDERPLATE

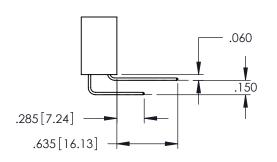
160 [4.06] POINT OF CONTACT .330[8.38] CARD SLOT

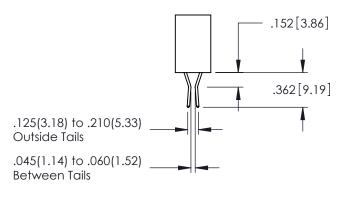
SECTION A-A

[3.81]









Contact Code 558

Contact Code 559

Contact Code 560

- INSULATOR MATERIAL: THERMOPLASTIC POLYESTER, UL 94V-0 DAP MATERIAL AVAILABLE UPON REQUEST
- CONTACT MATERIAL; COPPER ALLOY CONTACT PLATING: GOLD ON THE MATING AREA, TIN PLATING

345/395 SERIES CARD EDGE CONNECTOR

ACAD REFERENCE NO. 345-ENG-MASTER DATE:MAY.16/2017 DRAWN: R.STA.MONICA CONTACT CODE 555,556,558,559,560 DIMENSIONS 1:1 SHEET 2 OF 2

345-ENG-MASTER

YOUR CONNECTION TO QUALITY & SERVICE

ON THE CONTACT TAILS, NICKEL UNDERPLATE