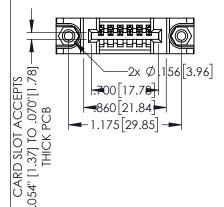
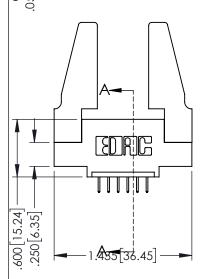
<u>Contact Dimensions:</u>
524-P.C. Tail .018 Sq.(0.46 Sq.) - Tail LG=.175(4.45)
.100 (2.54) Contact Spacing x .200 (5.08) Row Spacing

1





345/395 SERIES CARD EDGE CONNECTOR PART NUMBER: 395-006-524-488

YOUR CONNECTION TO QUALITY & SERVICE

	CHECKED:	DATE:	
	SCALE: 1:1	SHEET 1	OF 2
0	DRAWING NUMBER		ISSUE
	345-ENG-MASTER		1

DRAWN: R.STA.MONICA DATE:MAY.16/2017

INSULATOR MATERIAL: THERMOPLASTIC PBT BLACK, UL 94V-0

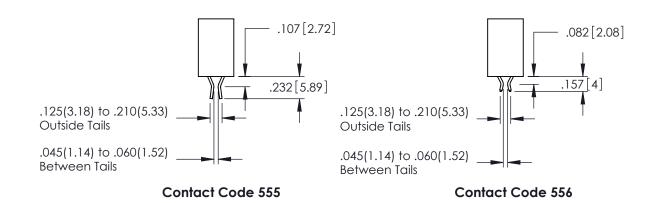
CONTACT MATERIAL; COPPER TIN ALLOY

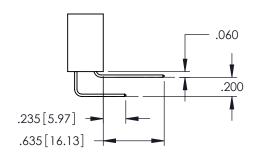
CONTACT PLATING: GOLD ON THE MATING AREA, TIN PLATING ON THE CONTACT TAILS, NICKEL UNDERPLATE

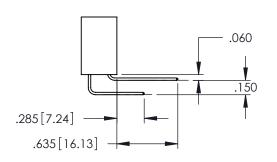
160 [4.06] POINT OF CONTACT .330[8.38] CARD SLOT

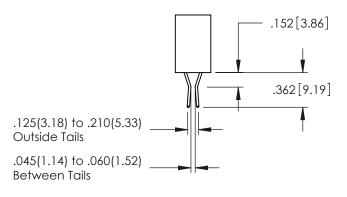
**SECTION A-A** 

345-ENG-MASTER









**Contact Code 558** 

Contact Code 559

Contact Code 560

- INSULATOR MATERIAL: THERMOPLASTIC POLYESTER, UL 94V-0 DAP MATERIAL AVAILABLE UPON REQUEST
- CONTACT MATERIAL; COPPER ALLOY CONTACT PLATING: GOLD ON THE MATING AREA, TIN PLATING

345/395 SERIES CARD EDGE CONNECTOR

ACAD REFERENCE NO. 345-ENG-MASTER DATE:MAY.16/2017 DRAWN: R.STA.MONICA CONTACT CODE 555,556,558,559,560 DIMENSIONS 1:1 SHEET 2 OF 2

345-ENG-MASTER

YOUR CONNECTION TO QUALITY & SERVICE

ON THE CONTACT TAILS, NICKEL UNDERPLATE