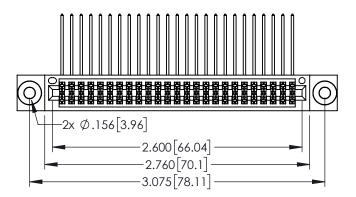
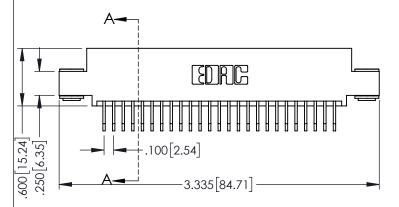
Contact Dimensions: 558-90 Degree Bend (Code 541 Contacts) See Sheet 2 for Contact Code 555, 556, 558, 559, 560 Dimensions





345/395 SERIES CARD EDGE CONNECTOR PART NUMBER: 395-050-558-503

YOUR CONNECTION TO QUALITY & SERVICE

	CHECKED:		DATE:	
	SCALE:	1:1	SHEET 1	OF 2
)	DRAWING	NUMBER		ISSUE
	34	5-ENG-MASTER		1

DRAWN: R.STA.MONICA

INSULATOR MATERIAL: THERMOPLASTIC PBT BLACK, UL 94V-0

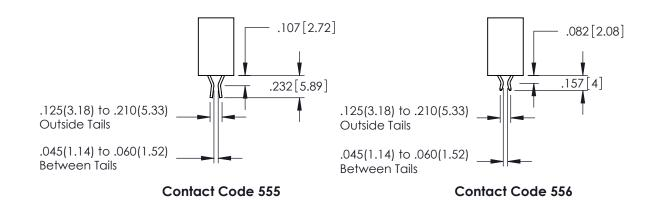
CONTACT MATERIAL; COPPER TIN ALLOY CONTACT PLATING: GOLD ON THE MATING AREA, TIN PLATING ON THE CONTACT TAILS, NICKEL UNDERPLATE

330[8.38] CARD SLOT 160[4.06] POINT OF CONTACT SECTION A-A

345-ENG-MASTER

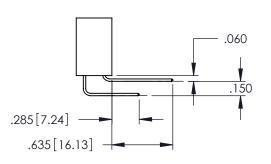
DATE:MAY.16/2017





.060

.200 .235 [5.97] .635 [16.13]



.152[3.86] .362[9.19] .125(3.18) to .210(5.33) **Outside Tails** .045(1.14) to .060(1.52) Between Tails

Contact Code 558

Contact Code 559

Contact Code 560

INSULATOR MATERIAL: THERMOPLASTIC POLYESTER, UL 94V-0 DAP MATERIAL AVAILABLE UPON REQUEST

CONTACT MATERIAL; COPPER ALLOY CONTACT PLATING: GOLD ON THE MATING AREA, TIN PLATING ON THE CONTACT TAILS, NICKEL UNDERPLATE

345/395 SERIES CARD EDGE CONNECTOR CONTACT CODE 555,556,558,559,560 DIMENSIONS

YOUR CONNECTION TO QUALITY & SERVICE

ACAD REFERENCE NO. 345-ENG-MASTER DATE:MAY.16/2017 DRAWN: R.STA.MONICA 1:1 SHEET 2 OF 2

345-ENG-MASTER