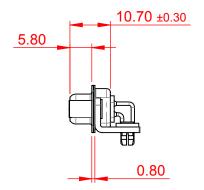


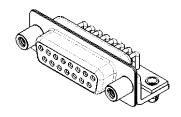
|   | TOLERANCE<br>UNLESS OTHERWISE<br>SPECIFIED |       |  |
|---|--|-------|--|
| ſ | .X   | ±0.25 |  |
| ſ | .XX  | ±0.13 |  |
| Ι | .XXX                                       | ±0.10 |  |

THIS IS A C.A.D. GENERATED DRAWING DO NOT MAKE MANUAL REVISIONS TO MASTER.

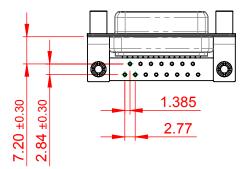


ORIGINAL 1





PART NUMBER:



## NOTES:

MATERIAL:

HOUSING: PA6T, UL94V-0

SHELL: STEEL, Sn or Ni PLATED

CONTACT: PRECISION MACHINED COPPER ALLOY SEE ORDERING GUIDE FOR CONTACT PLATING

OPERATING TEMPERATURE: -55°C ~ 125°C

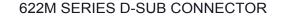
CURRENT RATING: 5A PER CONTACT CONTACT RESISTANCE:  $10m\Omega$  MAX. INSULATOR RESISTANCE:  $5000M\Omega$  min.

**DIELECTRIC** 

WITHSTANDING VOLTAGE: 1000V AC rms



THIS SERIES FULLY CONFORMS TO THE EUROPEAN UNION DIRECTIVES 2011/65/EU FOR ROHS COMPLIANCY.





THESE DRAWINGS AND SPECIFICATIONS ARE THE PROPERTY OF EDAC INC.,AND SHALL NOT BE REPRODUCED,OR COPIED OR USED AS THE BASIS FOR THE MANUFACTURE OR SALE OF APPARATUS WITHOUT WRITTEN PERMISSION.

| SW REFERENCE NO.: 622M ASSEMBLY |                                 | ASSEMBLY           |
|---------------------------------|---------------------------------|--------------------|
|                                 | DRAWN: C.B                      | DATE: AUG. 01/2018 |
|                                 | CHECKED:                        | DATE:              |
|                                 | SCALE: 1:1                      | SHEET 1 OF 1       |
|                                 | DRAWING NUMBER: 622-M15-660-BT5 |                    |

622-M15-660-BT5