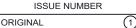
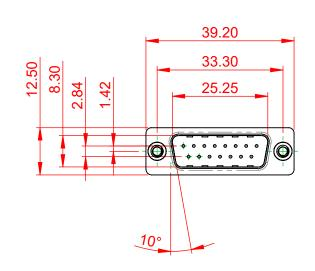
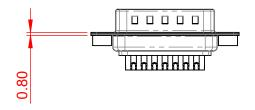
THIS IS A C.A.D. GENERATED DRAWING TOLERANCE UNLESS OTHERWISE SPECIFIED DO NOT MAKE MANUAL REVISIONS TO MASTER. .X ±0.25 .XX ±0.13 .XXX ±0.10









## 6.1 5.30 ±0.30



## NOTES:

MATERIAL: HOUSING:

11.0

SHELL: CONTACT: PA6T THERMOPLASTIC, BLUE, UL94V-0 STEEL, NICKEL PLATED COPPER ALLOY, 30µ" GOLD PLATED

OPERATING TEMPERATURE: -55°C ~ 125°C

**CURRENT RATING: 5A PER CONTACT** CONTACT RESISTANCE: 10mΩ MAX. **INSULATOR RESISTANCE:** 5000MΩ min. DIELECTRIC WITHSTANDING VOLTAGE: 1000V AC min.

SW REFERENCE NO .: 627 ASSEMBLY 627 SERIES D-SUB CONNECTOR DRAWN: C.B DATE: AUG. 01/2018 CHECKED: DATE: OF SCALE: 1:1 SHEET 1 1 DRAWING NUMBER: 627-M15-622-LN2 ISSUE 1 PART NUMBER: 627-M15-622-LN2



THIS SERIES FULLY CONFORMS TO THE EUROPEAN UNION DIRECTIVES 2011/65/EU FOR RoHS COMPLIANCY.



EDAC INC TORONTO, ONTARIO CANADA

THESE DRAWINGS AND SPECIFICATIONS ARE THE PROPERTY OF EDAC INC..AND SHALL NOT BE REPRODUCED, OR COPIED OR USED AS THE BASIS FOR THE MANUFACTURE OR SALE OF APPARATUS WITHOUT WRITTEN PERMISSION.