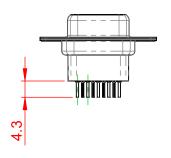
L				30.80 ±0.35				
					2	4.99	0	
0	O	4			_	16.30)	
12.60	7.90	2.84						
•	\						—	\vdash
			_	O		0 0 0 0 0 0		D -
	_							<u>'</u>
	1.38			5	$\lfloor floor floor$			
							2.7	7
			1	0°				

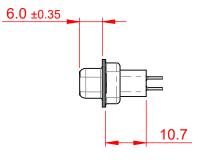


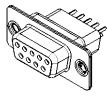


THIS IS A C.A.D. GENERATED DRAWING DO NOT MAKE MANUAL REVISIONS TO MASTER.



ISSUE NUMBER
ORIGINAL 1





NOTES:

MATERIAL:

HOUSING: THERMOPLASTIC POLYESTER, UL94V-0

SHELL: STEEL, NICKEL PLATED

CONTACT: COPPER ALLOY, 30µ GOLD PLATED OPERATING TEMPERATURE: -55°C to +105°C

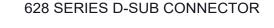
CURRENT RATING: 3A PER CONTACT CONTACT RESISTANCE: $25m\Omega$ MAX. INSULATOR RESISTANCE: $5000M\Omega$ min.

DIELECTRIC

WITHSTANDING VOLTAGE: 1000V AC rms

THIS S THE E 2011/6

THIS SERIES FULLY CONFORMS TO THE EUROPEAN UNION DIRECTIVES 2011/65/EU FOR RoHS COMPLIANCY.



EDAC INC
TORONTO, ONTARIO
CANADA
YOUR CONNECTION TO QUALITY & SERVICE

THESE DRAWINGS AND SPECIFICATIONS ARE THE PROPERTY OF EDAC INC.,AND SHALL NOT BE REPRODUCED,OR COPIED OR USED AS THE BASIS FOR THE MANUFACTURE OR SALE OF APPARATUS WITHOUT WRITTEN PERMISSION.

SCALE: 1:1	SHEET 1 OF 1				
CHECKED:	DATE:				
DRAWN: C.B	DATE: AUG. 01/2018				
SW REFERENCE NO.:	628 ASSEMBLY				

DRAWING NUMBER: 628-009-621-071 ISSUE
PART NUMBER: 628-009-621-071 1