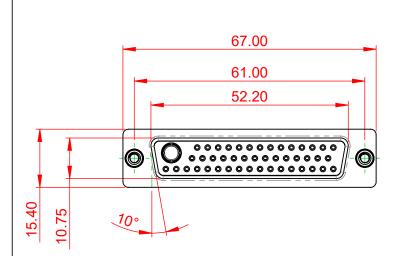


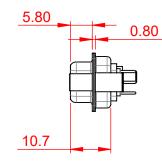
THIS IS A C.A.D. GENERATED DRAWING DO NOT MAKE MANUAL REVISIONS TO MASTER.



ISSUE NUMBER ORIGINAL

(1)





\square	
ΠŲ	<u>+</u>

NOTES:

MATERIAL:

HOUSING: THERMOPLASTIC POLYESTER, UL94V-0 SHELL: STEEL, Sn or Ni PLATED CONTACT: COPPER ALLOY SEE ORDERING GUIDE FOR PLATING

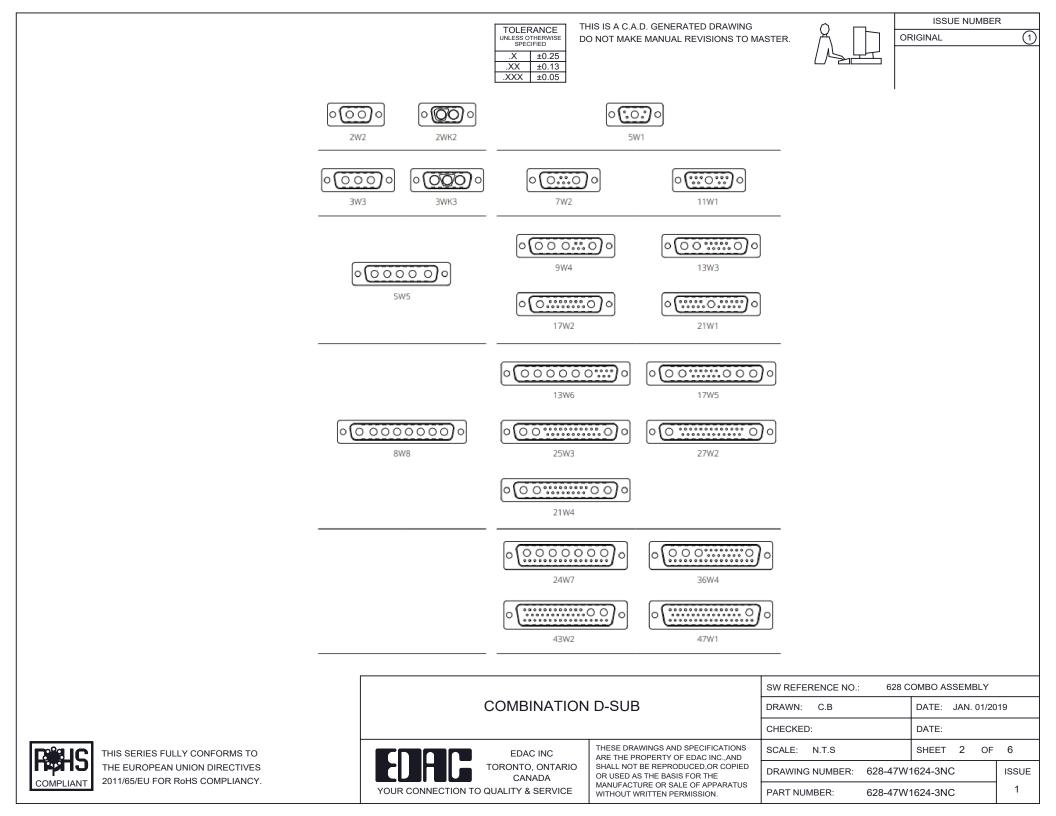
OPERATING TEMPERATURE: -55°C ~ 125°C

SIGNAL CONTACT CURRENT RATING: 5A PER CONTACT SIGNAL CONTACT RESISTANCE: 10mQ MAX. INSULATOR RESISTANCE: 5000MΩ min. DIELECTRIC WITHSTANDING VOLTAGE: 1000V AC rms

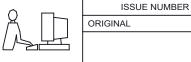
		SW REFERENCE NO.: 628 COMBO ASSEMBLY			
COMBINATION	DRAWN: C.B	DATE: JAN. 01/20	19		
		CHECKED:	DATE:		
EDAC INC	THESE DRAWINGS AND SPECIFICATIONS ARE THE PROPERTY OF EDAC INCAND	SCALE: (IN C.A.D. 1:1)	SHEET 1 OF	4	
TORONTO, ONTARIO CANADA	SHALL NOT BE REPRODUCED, OR COPIED OR USED AS THE BASIS FOR THE MANUFACTURE OR SALE OF APPARATUS WITHOUT WRITTEN PERMISSION.	DRAWING NUMBER: 628-47W1624-3NC		ISSUE	
YOUR CONNECTION TO QUALITY & SERVICE		PART NUMBER: 628-47W	1624-3NC	1	



THIS SERIES FULLY CONFORMS TO THE EUROPEAN UNION DIRECTIVES 2011/65/EU FOR RoHS COMPLIANCY.



TOLERANCE UNLESS OTHERWISE SPECIFIED XX ±0.25 XX ±0.13 XXX ±0.05



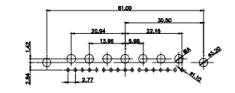


3W3 / 3WK3



7W2 Male/Female





(1)

21W4 Male/Female



27W2 Male/Female

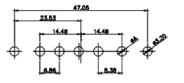


21W1 Male/Female

				-	
CURRENT RATING / ØA 10A / 2.2 20A / 3.3 30A / 3.7 40A / 4.2	$\begin{array}{c ccccccccccccccccccccccccccccccccccc$				æ
			SW REFERENCE NO.: 628 C	COMBO ASSEMBLY	
			DRAWN: C.B	DATE: JAN. 01/20)19
			CHECKED:	DATE:	
Y CONFORMS TO	EDAC INC	THESE DRAWINGS AND SPECIFICATIONS ARE THE PROPERTY OF EDAC INC., AND	SCALE: N.T.S	SHEET 3 OF	4
NION DIRECTIVES DHS COMPLIANCY.			DRAWING NUMBER: 628-47W1624-3NC		ISSUE
JES COMPLIANCE.	YOUR CONNECTION TO QUALITY & SERVICE		PART NUMBER: 628-47W	1624-3NC	1

5W5 Male

5W5 Female

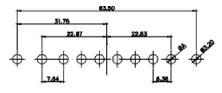


47.00

23.53

8W8 Male

8W8 Female

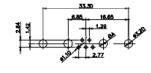


53.5X

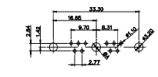
31.76

22.83

5.30



11W1 Male/Female



17W2 Male/Female

THIS SERIES FULLY CONFORMS TO THE EUROPEAN UNION DIRECTIVES 2011/65/EU FOR RoHS COMPLIANCY.

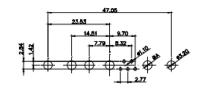
THIS IS A C.A.D. GENERATED DRAWING TOLERANCE UNLESS OTHERWISE SPECIFIED DO NOT MAKE MANUAL REVISIONS TO MASTER.

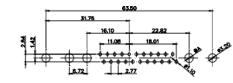


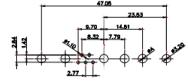




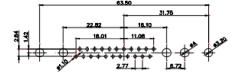
25W3 Male











13W3 Male



36W4 Male







13W6 Male



43W2 Male





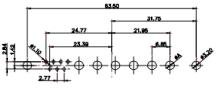
17W5 Female

.X ±0.25 .XX

±0.13 .XXX ±0.05

9W4 Female

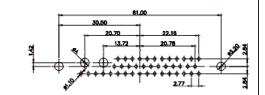
13W3 Female





47W1 Female

36W4 Female

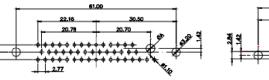


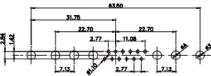
17W5 Male

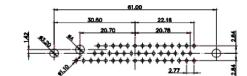
COMPLIANT



47W1 Male







	SW REFERENCE NO			628 COMBO ASSEMBLY	
	COMBINATION D-SUB		DRAWN: C.B	DATE: JAN. 01/20	19
			CHECKED:	DATE:	
THIS SERIES FULLY CONFORMS TO	EDAC INC TORONTO, ONTARIO YOUR CONNECTION TO QUALITY & SERVICE	THESE DRAWINGS AND SPECIFICATIONS ARE THE PROPERTY OF EDAC INC., AND SHALL NOT BE REPRODUCED, OR COPIED OR USED AS THE BASIS FOR THE MANUFACTURE OR SALE OF APPARATUS WITHOUT WRITTEN PERMISSION.	SCALE: N.T.S	SHEET 4 OF	4
THE EUROPEAN UNION DIRECTIVES 2011/65/EU FOR RoHS COMPLIANCY.			DRAWING NUMBER: 628-47W1624-3NC		ISSUE
			PART NUMBER: 628-47W	1624-3NC	1