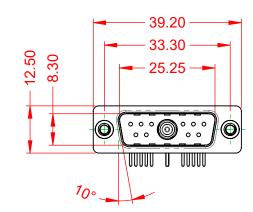
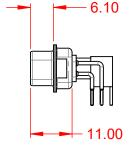
THIS IS A C.A.D. GENERATED DRAWING TOLERANCE UNLESS OTHERWISE SPECIFIED DO NOT MAKE MANUAL REVISIONS TO MASTER.









NOTES:

MATERIAL: HOUSING: SHELL: CONTACT:

THERMOPLASTIC POLYESTER, UL94V-0 STEEL, NICKEL PLATED COPPER ALLOY, 30µ" GOLD PLATED

-55°C ~ 125°C

5000MΩ min.

1000V AC rms

**OPERATING TEMPERATURE:** 

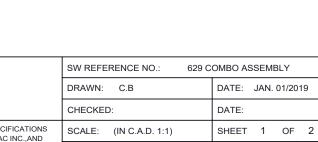
.X ±0.25 .XX

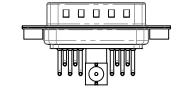
±0.13 .XXX ±0.05

POWER/CO-AX CONTACT RATING: 75Ω (IMPEDANCE) (IF PRESENT) SIGNAL CONTACT CURRENT RATING: 5A PER CONTACT SIGNAL CONTACT RESISTANCE: 10mΩ MAX.

COMBINATION D-SUB

**INSULATOR RESISTANCE:** DIELECTRIC WITHSTANDING VOLTAGE:







THIS SERIES FULLY CONFORMS TO THE EUROPEAN UNION DIRECTIVES 2011/65/EU FOR RoHS COMPLIANCY.



THESE DRAWINGS AND SPECIFICATIONS ARE THE PROPERTY OF EDAC INC. AND SHALL NOT BE REPRODUCED, OR COPIED OR USED AS THE BASIS FOR THE MANUFACTURE OR SALE OF APPARATUS WITHOUT WRITTEN PERMISSION.

SW REFERENCE NO.: 629 COMBO ASSEMBLY					
DRAWN: C.B		DATE: JAN. 01/2019			
CHECKED:		DATE:			
SCALE: (IN C.A.D. 1:1)		SHEET	1	OF	2
DRAWING NUMBER: 629-11W1640-7N			4		ISSUE
PART NUMBER: 629-11W1640-7NA				1	

