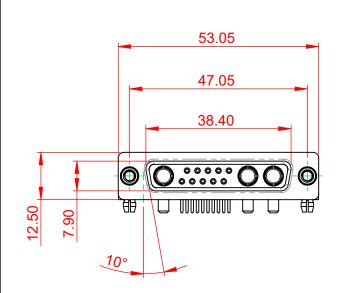
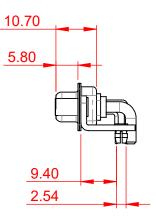


(1)





## NOTES:

| MATERIAL:<br>HOUSING:<br>SHELL:<br>CONTACT: | THERMOPLASTIC POLYESTER, UL94V-0<br>STEEL, NICKEL PLATED<br>COPPER ALLOY, GOLD FLASH PLATED |
|---|---|
| OPERATING TEMPERATURE:                      | -55°C ~ 125°C   |
| POWER/CO-AX CONTACT RATING:<br>(IF PRESENT) |   |

SIGNAL CONTACT CURRENT RATING: 5A PER CONTACT SIGNAL CONTACT RESISTANCE: 10mΩ MAX.

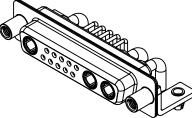
INSULATOR RESISTANCE: DIELECTRIC WITHSTANDING VOLTAGE:

.X ±0.25 .XX ±0.13

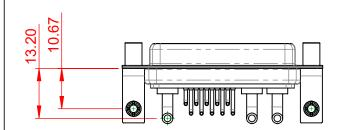
.XXX ±0.05

5000MΩ min.

1000V AC rms



|         | COMBINATION D-SUB  |   | SW REFERENCE NO.: 630 COMBO ASSEMBLY |                  |       |
|---------|--|---|--------------------------------------|------------------|-------|
|         |  |   | DRAWN: C.B                           | DATE: JAN. 01/20 | 19    |
|         |  |   | CHECKED:                             | DATE:            |       |
| EDACINC | THESE DRAWINGS AND SPECIFICATIONS<br>ARE THE PROPERTY OF EDAC INCAND | SCALE: (IN C.A.D. 1:1)  | SHEET 1 OF                           | 2                |       |
|         | YOUR CONNECTION TO QUALITY & SERVICE                                 | SHALL NOT BE REPRODUCED, OR COPIED<br>OR USED AS THE BASIS FOR THE<br>MANUFACTURE OR SALE OF APPARATUS<br>WITHOUT WRITTEN PERMISSION. | DRAWING NUMBER: 630-13W3240-2ND      |                  | ISSUE |
|         |  |   | PART NUMBER: 630-13W                 | 3240-2ND         | 1     |





THIS SERIES FULLY CONFORMS TO THE EUROPEAN UNION DIRECTIVES 2011/65/EU FOR RoHS COMPLIANCY.

