

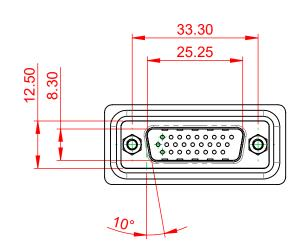
.XXX ±0.10

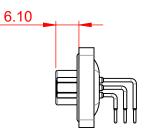
THIS IS A C.A.D. GENERATED DRAWING DO NOT MAKE MANUAL REVISIONS TO MASTER.

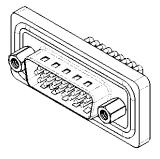


**ISSUE NUMBER** ORIGINAL

(1)







## NOTES:

MATERIAL: HOUSING: SHELL: CONTACT: **O-RING:** 

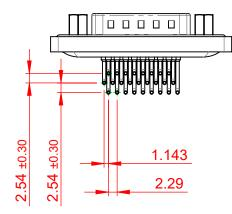
**PBT**, **UL94V-0** STEEL, NICKEL PLATED COPPER ALLOY, 30µ GOLD PLATED SILICONE

OPERATING TEMPERATURE: -25°C TO 85°C

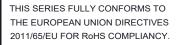
CURRENT RATING: CONTACT RESISTANCE: **INSULATOR RESISTANCE:** DIELECTRIC WITHSTANDING VOLTAGE: **3A PER CONTACT** 10mΩ MAX. 5000MΩ min.

SW REFERENCE NO .: 633W ASSEMBLY 633W SERIES D-SUB CONNECTOR DRAWN: C.B DATE: AUG. 01/2018 CHECKED: DATE: OF SCALE: 1:1 SHEET 1 1 633-W26-662-012 ISSUE DRAWING NUMBER: 1 PART NUMBER: 633-W26-662-012

1000V AC rms



COMPLIANT





EDAC INC TORONTO, ONTARIO CANADA

THESE DRAWINGS AND SPECIFICATIONS ARE THE PROPERTY OF EDAC INC..AND SHALL NOT BE REPRODUCED, OR COPIED OR USED AS THE BASIS FOR THE MANUFACTURE OR SALE OF APPARATUS WITHOUT WRITTEN PERMISSION.