

HOUSING : PA9T, BLACK

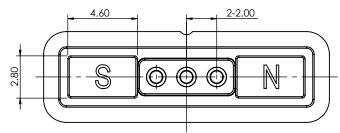
1-MATERIAL:

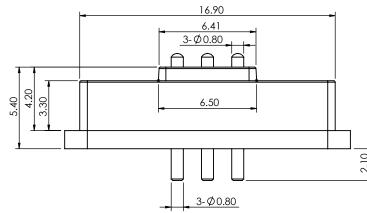
THIS IS A C.A.D. GENERATED DRAWING DO NOT MAKE MANUAL REVISIONS TO MASTER.

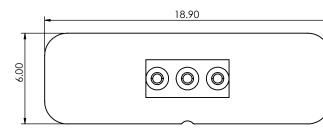
CONTACT: BRASS, GOLD FLASH PLATING ALL OVER NICKEL UNDERPLATING



(1)ADD NOTE 3 & 4 (2)AUG. 12/2023







COMPLIANT

MAGNET: N52 2- ELECTRICAL: RATED VOLTAGE (PER CONTACT): 5V RATED CURRENT (PER CONTACT): 2A INSULATION RESISTANCE: 100MEGAOHMS MIN. DIELECTRIC WITHSTANDING VOLTAGE: 100V AT 60Hz. CONTACT RESISTANCE: 30mOHMS MAX. BEFORE TEST AND 60mOHMS MAX. AFTER TEST POGO PIN WORKING STROKE. 3- RECOMMENDED SOLDERING PROCESS ARE SELECTIVE SOLDERING OR MANUAL SOLDERING. OTHER FORMS OF SOLDERING SUCH AS WAVE SOLDER OR REFLOW SOLDER ARE NOT RECOMMENDED AND CAN POTENTIALLY CAUSE DEMAGNETIZATION OF MAGNET IN THE CONNECTOR 4- MATING WITH: 686F0321250110E, 686F0321350120E, 686F0321350124E, 686F0321250124E OR 686F0321450110E 4.00 3.01.60 2.00 4.00 2.10 **RECOMMENDED P.C.B. LAYOUT** TOLERANCE UNSPECIFIED ±0.05mm

	MAGNETIC SPRING LOADED CONNECTOR, 3POS, MALE		ACAD REFERENCE NO.: 685F0321251110E		UNIT: MM
THIS SERIES FULLY CONFORMS TO THE EUROPEAN UNION DIRECTIVES 2011/65/EU FOR RoHS COMPLIANCY.			DRAWN: J.L.	DATE: 8/12/2023	
			CHECKED: R.S.M	DATE: 8/12/2023	
		THESE DRAWINGS AND SPECIFICATIONS ARE THE PROPERTY OF EDAC INC.,AND SHALL NOT BE REPRODUCED,OR COPIED OR USED AS THE BASIS FOR THE MANUFACTURE OR SALE OF APPARATUS WITHOUT WRITTEN PERMISSION.	SCALE: (IN CAD 1:1)	SHEET 1 OF	- 1
	TORONTO, ONTARIO		DRAWING NUMBER: 685F03212	51110E	ISSUE
			PART NUMBER: 685F0321251110E		2