

12.50 ±0.10

12.84 ±0.30 **─** 15.30 ±0.30

 5.12 ± 0.10

0.60 ±0.10 (4x)

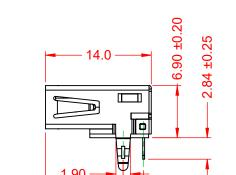
2.00 ±0.10 7.00 ±0.10

TOLERANCE UNLESS OTHERWISE SPECIFIED		
.X	±0.25	
.XX	±0.13	
.XXX	±0.05	

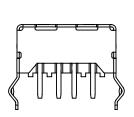
THIS IS A C.A.D. GENERATED DRAWING DO NOT MAKE MANUAL REVISIONS TO MASTER.

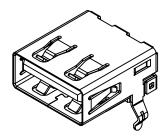


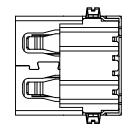
ISSUE NUMBER ORIGINAL



- 2.71 ±0.20







10.28 ±0.25 -

NOTE:

ELECTRICAL SPECIFICATIONS:

VOLTAGE RATING: 30V MAX.

CURRENT RATING: 1.5A per CONTACT

CONTACT RESISTANCE: $30m\Omega$ MAX. **INSULATOR RESISTANCE:** 1000M Ω min. DIELECTRIC WITHSTANDING VOLTAGE: 500V AC **OPERATING TEMPERATURE:** -20°C ~ 60°C

MATERIAL & FINISH:

SHELL: T=0.30, PLATING NICKEL/TIN PBT, WHITE IN COLOUR, UL94V-0 **HOUSING:**

CONTACTS: 6µ" GOLD PLATING

13.14 7.00 2.00 $\oplus \oplus \oplus$ 10.28

RECOMMENDED P.C.B HOLE LAYOUT TOP VIEW (TOLERANCE:±0.10)



THIS SERIES FULLY CONFORMS TO THE EUROPEAN UNION DIRECTIVES 2011/65/EU FOR RoHS COMPLIANCY.

690 SERIES RECEPTACLES USB 2.0 TYPE-A RIGHT ANGLE PCB



EDAC INC TORONTO, ONTARIO CANADA

THESE DRAWINGS AND SPECIFICATIONS ARE THE PROPERTY OF EDAC INC..AND SHALL NOT BE REPRODUCED, OR COPIED OR USED AS THE BASIS FOR THE MANUFACTURE OR SALE OF APPARATUS WITHOUT WRITTEN PERMISSION.

ACAD REFERENCE NO.: 690A104-X23-22X DRAWN: C.B DATE: December 15, 2020 CHECKED: DATE: SCALE: 2:1 SHEET 1 OF 1			
DRAWN: C.B DATE: December 15, 2020	SCALE: 2:1	SHEET 1 OF 1	
	CHECKED:	DATE:	
ACAD REFERENCE NO.: 690A104-X23-22X	DRAWN: C.B	DATE: December 15, 2020	0
404D DEFEDENCE NO			

RAWING NUMBER:	690A104-X23-22X	ISSUE	
ART NUMBER:	690A104-323-220	1	