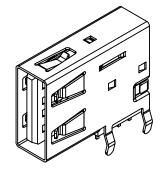


THIS IS A C.A.D. GENERATED DRAWING DO NOT MAKE MANUAL REVISIONS TO MASTER.

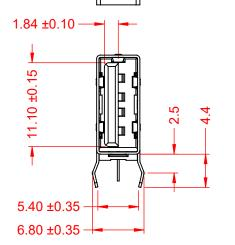


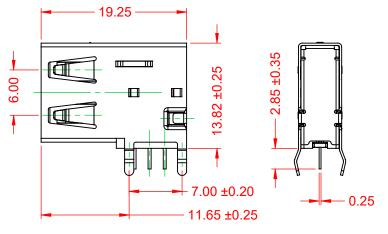
ISSUE NUMBER

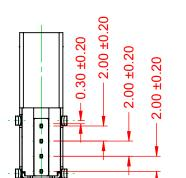
ORIGINAL

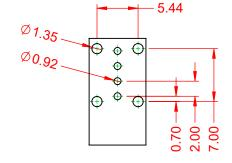












RECOMMENDED P.C.B HOLE LAYOUT TOP VIEW (TOLERANCE:±0.10)

## NOTE:

**ELECTRICAL SPECIFICATIONS:** 

**VOLTAGE RATING:** 30V MAX.

**CURRENT RATING:** 1.5A per CONTACT

**CONTACT RESISTANCE:** 30mΩ MAX. **INSULATOR RESISTANCE:**  $1000M\Omega$  min. DIELECTRIC WITHSTANDING VOLTAGE: 500V AC **OPERATING TEMPERATURE:** -20°C ~ 60°C

## MATERIAL & FINISH:

SHELL: T=0.30, PLATING NICKEL/TIN **HOUSING:** PBT, WHITE IN COLOUR, UL94V-0

CONTACTS: 15µ" GOLD PLATING

## 690 SERIES RECEPTACLES USB 2.0 TYPE-A UPRIGHT R/ANGLE PCB



EDAC INC CANADA

THESE DRAWINGS AND SPECIFICATIONS ARE THE PROPERTY OF EDAC INC..AND SHALL NOT BE REPRODUCED, OR COPIED OR USED AS THE BASIS FOR THE MANUFACTURE OR SALE OF APPARATUS

	ACAD REFERENCE NO.: 690C104-X34-22X	
	DRAWN: C.B	DATE: December 15, 2020
	CHECKED:	DATE:
	SCALE: 2:1	SHEET 1 OF 1
ĺ	DRAWING NUMBER: 690C104-	X34-22X ISSUE

TORONTO, ONTARIO YOUR CONNECTION TO QUALITY & SERVICE PART NUMBER: 690C104-534-220 WITHOUT WRITTEN PERMISSION.



THIS SERIES FULLY CONFORMS TO THE EUROPEAN UNION DIRECTIVES 2011/65/EU FOR RoHS COMPLIANCY.