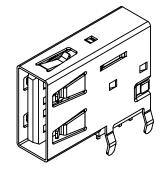


THIS IS A C.A.D. GENERATED DRAWING DO NOT MAKE MANUAL REVISIONS TO MASTER.

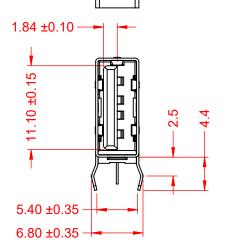


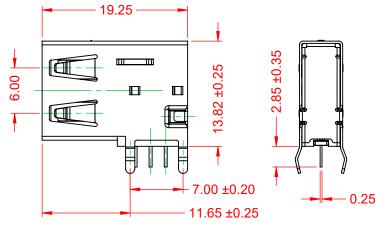
ISSUE NUMBER

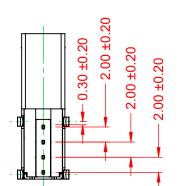
ORIGINAL

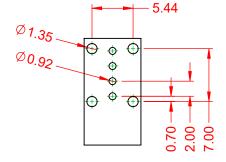












RECOMMENDED P.C.B HOLE LAYOUT TOP VIEW (TOLERANCE:±0.10)

NOTE:

ELECTRICAL SPECIFICATIONS:

VOLTAGE RATING: 30V MAX.

CURRENT RATING: 1.5A per CONTACT

CONTACT RESISTANCE: 30mΩ MAX. **INSULATOR RESISTANCE:** $1000M\Omega$ min. DIELECTRIC WITHSTANDING VOLTAGE: 500V AC **OPERATING TEMPERATURE:** -20°C ~ 60°C

MATERIAL & FINISH:

SHELL: T=0.30, PLATING NICKEL/TIN **HOUSING:** PBT, BLACK IN COLOUR, UL94V-0

CONTACTS: 15µ" GOLD PLATING

690 SERIES RECEPTACLES USB 2.0 TYPE-A UPRIGHT R/ANGLE PCB



EDAC INC TORONTO, ONTARIO CANADA

THESE DRAWINGS AND SPECIFICATIONS ARE THE PROPERTY OF EDAC INC..AND SHALL NOT BE REPRODUCED, OR COPIED OR USED AS THE BASIS FOR THE MANUFACTURE OR SALE OF APPARATUS WITHOUT WRITTEN PERMISSION.

| | ACAD REFERENCE NO.: 690C104-X34-22X | |
|---|-------------------------------------|-------------------------|
| | DRAWN: C.B | DATE: December 15, 2020 |
| | CHECKED: | DATE: |
| | SCALE: 2:1 | SHEET 1 OF 1 |
| ĺ | DD 414/11/0 AU II ADED | |

ISSUE DRAWING NUMBER: 690C104-X34-22X PART NUMBER: 690C104-534-221

