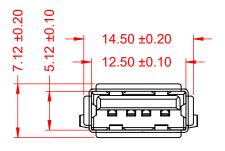
UNLESS O	TOLERANCE UNLESS OTHERWISE SPECIFIED		
.X	±0.25		
.XX	±0.13		
.XXX	±0.05		

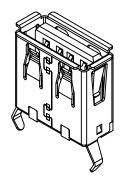
THIS IS A C.A.D. GENERATED DRAWING DO NOT MAKE MANUAL REVISIONS TO MASTER.

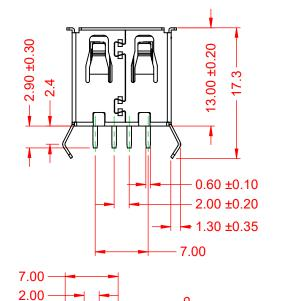


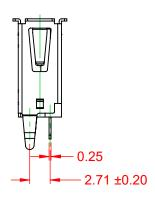
ISSUE NUMBER ORIGINAL

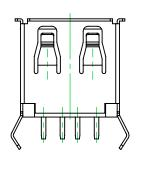












NOTE:

**ELECTRICAL SPECIFICATIONS:** 

**VOLTAGE RATING:** 30V rms MAX. **CURRENT RATING:** 1.5A per CONTACT **CONTACT RESISTANCE:** 30mΩ MAX. **INSULATOR RESISTANCE:**  $1000M\Omega$  min. DIELECTRIC WITHSTANDING VOLTAGE: 500V AC **OPERATING TEMPERATURE:** -40°C ~ 85°C STORAGE TEMPERATURE: -20°C ~ 60°C

MATERIAL & FINISH:

SHELL: T=0.30, NICKEL/TIN PLATED COPPER ALLOY

PBT, WHITE IN COLOUR, HOUSING:

CONTACTS: 3µ" GOLD PLATED COPPER ALLOY

RECOMMENDED P.C.B HOLE LAYOUT TOP VIEW (TOLERANCE:±0.05)

13.14

 $\bigoplus_{\substack{2\\2\\3\\4}}$ 



THIS SERIES FULLY CONFORMS TO THE EUROPEAN UNION DIRECTIVES 2011/65/EU FOR RoHS COMPLIANCY.

## 690 SERIES RECEPTACLES USB 2.0 TYPE-A VERTICAL PCB



EDAC INC TORONTO, ONTARIO CANADA

THESE DRAWINGS AND SPECIFICATIONS ARE THE PROPERTY OF EDAC INC..AND SHALL NOT BE REPRODUCED, OR COPIED OR USED AS THE BASIS FOR THE MANUFACTURE OR SALE OF APPARATUS WITHOUT WRITTEN PERMISSION.

	V40 400/
SCALE: 2:1	SHEET 1 OF 1
CHECKED:	DATE:
DRAWN: C.B	DATE: December 15, 2020
ACAD REFERENCE NO.: 690E1	04-X43-4XX

**ISSUE** DRAWING NUMBER: 690E104-X43-4XX 690E104-143-420 PART NUMBER: