

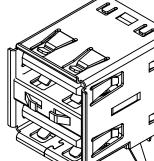
UNLESS OTHERWISE SPECIFIED		
.X	±0.25	
.XX	±0.15	

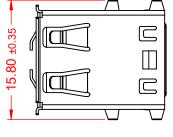
.XXX ±0.10

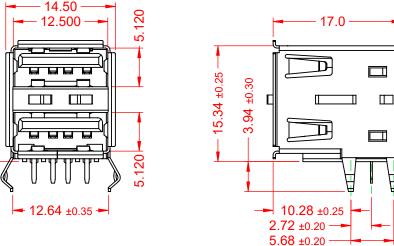
THIS IS A C.A.D. GENERATED DRAWING DO NOT MAKE MANUAL REVISIONS TO MASTER.

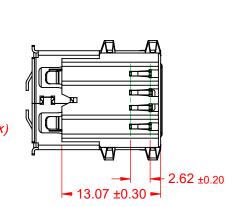


ISSUE NUMBER ORIGINAL











ELECTRICAL SPECIFICATIONS:

VOLTAGE RATING: 30V MAX. **CURRENT RATING:**

CONTACT RESISTANCE: $30m\Omega$ MAX. $1000M\Omega$ min. **INSULATOR RESISTANCE:**

2.00 ±0.20 7.00 ±0.20

DIELECTRIC WITHSTANDING

500V AC **VOLTAGE:** OPERATING TEMPERATURE: -20°C ~ 60°C

MATERIAL & FINISH:

SHELL: COPPER ALLOY, T=0.30, NICKEL PLATED **HOUSING:** PBT, WHITE IN COLOUR, UL94V-0 CONTACTS: COPPER ALLOY, 6µ" GOLD PLATED

690 SERIES RECEPTACLES USB TYPE-A DUAL STACK



EDAC INC TORONTO, ONTARIO CANADA

THESE DRAWINGS AND SPECIFICATIONS ARE THE PROPERTY OF EDAC INC..AND SHALL NOT BE REPRODUCED, OR COPIED OR USED AS THE BASIS FOR THE MANUFACTURE OR SALE OF APPARATUS WITHOUT WRITTEN PERMISSION.

ACAD REFERENCE NO.: 690N208PX24-02X		
DRAWN: C.B	DATE: December 15, 2020	
CHECKED:	DATE:	
SCALE: 2:1	SHEET 1 OF 1	
DRAWING NUMBER: 600N208PX24-02X		

DRAWING NUMBER: 690N208PX24-02X ISSUE 690N208P324-020 PART NUMBER:



10.280 -5.680 -2.710 -2.620 -

ď

13.140 7.000

2.000

2011/65/EU FOR RoHS COMPLIANCY.

RECOMMENDED P.C.B HOLE LAYOUT

CONNECTOR SIDE / TOP VIEW

 2.84 ± 0.30 0.600

THIS SERIES FULLY CONFORMS TO THE EUROPEAN UNION DIRECTIVES

 $\oplus \oplus \oplus$

 $\oplus \oplus \oplus \bigoplus$