

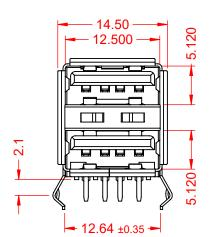
UNLESS OTHERWISE SPECIFIED			
.X	±0.25		
.XX	±0.15		
.XXX	±0.10		

THIS IS A C.A.D. GENERATED DRAWING DO NOT MAKE MANUAL REVISIONS TO MASTER.



ISSUE NUMBER
ORIGINAL





13.140 7.000 -

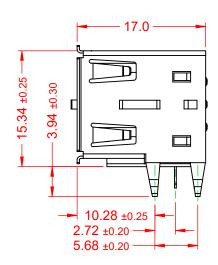
2.000

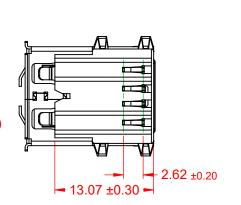
 $\oplus \oplus \oplus$

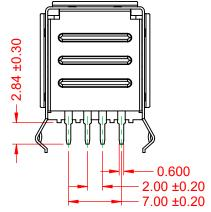
 $\oplus \oplus \oplus \bigoplus$

RECOMMENDED P.C.B HOLE LAYOUT

CONNECTOR SIDE / TOP VIEW







NOTE:

ELECTRICAL SPECIFICATIONS:

VOLTAGE RATING: 30V MAX. CURRENT RATING: 3A

CONTACT RESISTANCE: $30m\Omega$ MAX. INSULATOR RESISTANCE: $1000M\Omega$ min.

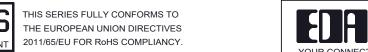
DIELECTRIC WITHSTANDING

VOLTAGE: 500V AC OPERATING TEMPERATURE: $-20^{\circ}\text{C} \sim 60^{\circ}\text{C}$

MATERIAL & FINISH:

SHELL: COPPER ALLOY, T=0.30, NICKEL PLATED HOUSING: PBT, BLACK IN COLOUR, UL94V-0 CONTACTS: COPPER ALLOY, 30µ" GOLD PLATED

690 SERIES RECEPTACLES USB TYPE-A DUAL STACK



EDAC INC
TORONTO, ONTARIO
CANADA
YOUR CONNECTION TO QUALITY & SERVICE

THESE DRAWINGS AND SPECIFICATIONS ARE THE PROPERTY OF EDAC INC.,AND SHALL NOT BE REPRODUCED, OR COPIED OR USED AS THE BASIS FOR THE MANUFACTURE OR SALE OF APPARATUS WITHOUT WRITTEN PERMISSION.

ACAD REFERENCE NO.: 690N208PX24-02X		
DRAWN: C.B	DATE: December	15, 2020
CHECKED:	DATE:	
SCALE: 2:1	SHEET 1 OF	1
DDAWING NUMBER: 600NI209DV24 02V		IOOLIE

 DRAWING NUMBER:
 690N208PX24-02X
 ISSUE

 PART NUMBER:
 690N208P624-021
 1



6,0'0