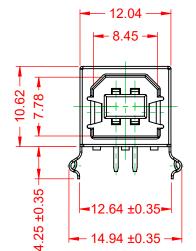
TOLERANCE UNLESS OTHERWISE SPECIFIED .X ±0.30 .XX ±0.20 .XXX ±0.10

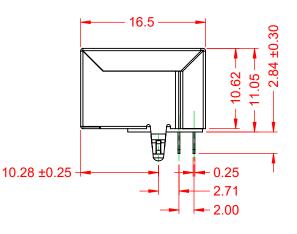
THIS IS A C.A.D. GENERATED DRAWING DO NOT MAKE MANUAL REVISIONS TO MASTER.

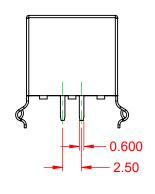


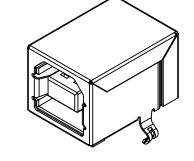
ISSUE NUMBER ORIGINAL

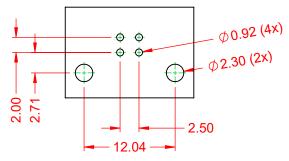


-- 14.94 ±0.35 ---



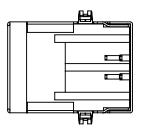






RECOMMENDED P.C.B HOLE LAYOUT TOP VIEW (TOLERANCE:±0.10)

THIS SERIES FULLY CONFORMS TO THE EUROPEAN UNION DIRECTIVES 2011/65/EU FOR RoHS COMPLIANCY.



NOTE:

ELECTRICAL SPECIFICATIONS:

VOLTAGE RATING: 30V MAX. **CURRENT RATING:** 1.5A **CONTACT RESISTANCE:** $30m\Omega$ MAX. **INSULATOR RESISTANCE:** $1000M\Omega$ min.

DIELECTRIC WITHSTANDING

VOLTAGE: 500V AC / 60s **OPERATING TEMPERATURE:** -20°C ~ 60°C

MATERIAL & FINISH:

SHELL: COPPER ALLOY, NICKEL PLATED **HOUSING:** LCP, WHITE IN COLOUR, UL94V-0 **CONTACTS:** COPPER ALLOY, 6µ" GOLD PLATED

690 SERIES RECEPTACLES USB 2.0 TYPE-B VERTICAL PCB



EDAC INC TORONTO, ONTARIO CANADA

THESE DRAWINGS AND SPECIFICATIONS ARE THE PROPERTY OF EDAC INC..AND SHALL NOT BE REPRODUCED, OR COPIED OR USED AS THE BASIS FOR THE MANUFACTURE OR SALE OF APPARATUS WITHOUT WRITTEN PERMISSION.

	ACAD REFERENCE NO.: 690P204-X23-2XX	
	DRAWN: C.B	DATE: December 20, 2020
	CHECKED:	DATE:
	SCALE: 2:1	SHEET 1 OF 1
	DDAMING NUMBER: 600D204 V22 2VV	

DRAWING NUMBER: 690P204-X23-2XX ISSUE PART NUMBER: 690P204-323-210