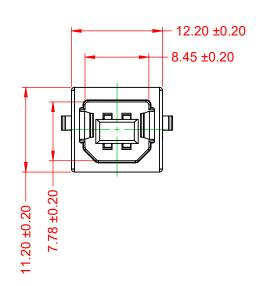


RECOMMENDED P.C.B HOLE LAYOUT TOP VIEW (TOLERANCE:±0.05)



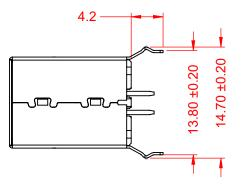


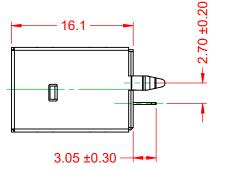
.XXX ±0.05

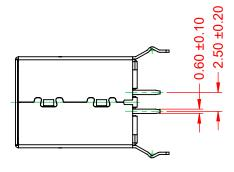
THIS IS A C.A.D. GENERATED DRAWING DO NOT MAKE MANUAL REVISIONS TO MASTER.

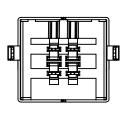


ISSUE NUMBER ORIGINAL









NOTE:

ELECTRICAL SPECIFICATIONS:

VOLTAGE RATING: 30V MAX. **CURRENT RATING:** 1.5A **CONTACT RESISTANCE:** $30m\Omega$ MAX. **INSULATOR RESISTANCE:** $1000M\Omega$ min. DIELECTRIC WITHSTANDING VOLTAGE: 500V AC **OPERATING TEMPERATURE:** -20°C ~ 60°C

STORAGE TEMPERATURE: -20°C ~ 60°C

MATERIAL & FINISH:

SHELL: T=0.30, NICKEL PLATING

HOUSING: PBT, BLACK IN COLOUR, UL94V-0 CONTACTS: COPPER ALLOY, 6µ" GOLD PLATING

690 SERIES RECEPTACLES USB 2.0 TYPE-B VERTICAL PCB



EDAC INC TORONTO, ONTARIO CANADA

THESE DRAWINGS AND SPECIFICATIONS ARE THE PROPERTY OF EDAC INC..AND SHALL NOT BE REPRODUCED, OR COPIED OR USED AS THE BASIS FOR THE MANUFACTURE OR SALE OF APPARATUS WITHOUT WRITTEN PERMISSION.

SCALE: 2:1	SHEET 1 OF 1
CHECKED:	DATE:
DRAWN: C.B	DATE: December 20, 2020
ACAD REFERENCE NO.: 690Q2	204-X43-2XX

690Q204-X43-2XX **ISSUE** DRAWING NUMBER: 690Q204-343-221 PART NUMBER:

