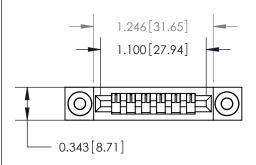
Mounting Option

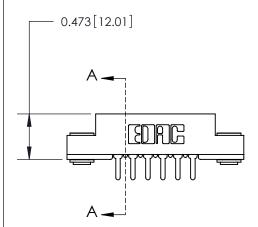
.116 (2.95) I.D. Floating Eyelets

Contact Detail

PC Tail .046x.013(1.17x0.33) - Tail LG=.213(5.41)

.156 [3.96] Contact Spacing x .200 [5.08] Row Spacing



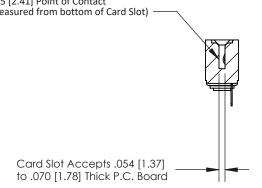


See Accompanying Page for:

Contact Bend Details



SECTION A-A .095 [2.41] Point of Contact (Measured from bottom of Card Slot)



807/857 Series High Temp Card Edge Connector
Part Number: 857-006-425-103

YOUR CONNECTION TO QUALITY & SERVICE

ACAD REFERENCE NO	. 807 ENG MASTER
DRAWN: J.LEE	DATE: AUG. 11/09
CHECKED:	DATE:
SCALE: NTS	SHEET 1 OF 2
DRAWING NUMBER	ISSUE

807 Assembly

