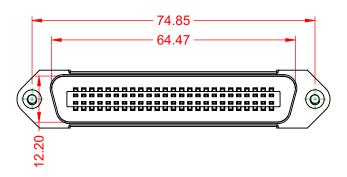
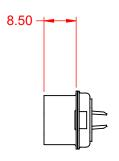
UNLESS O	TOLERANCE UNLESS OTHERWISE SPECIFIED		
.X	±0.38		
.XX	±0.25		
.XXX	±0.13		

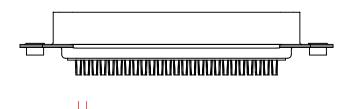
THIS IS A C.A.D. GENERATED DRAWING DO NOT MAKE MANUAL REVISIONS TO MASTER.



ISSUE NUMBER **ORIGINAL** 







NOTE:

**ELECTRICAL SPECIFICATIONS:** 

**VOLTAGE RATING:** 250V AC(RMS) MAX. **CURRENT RATING:** 1A per CONTACT **CONTACT RESISTANCE:**  $30m\Omega$  MAX. **INSULATOR RESISTANCE:**  $1000M\Omega$  min. DIELECTRIC WITHSTANDING VOLTAGE: 1000V AC(RMS) **OPERATING TEMPERATURE:** -55°C ~ 105°C

MATERIAL & FINISH: HOUSING: PBT UL94V-0

SHELL: SPCC, NICKEL PLATED

CONTACTS: COPPER ALLOY, GOLD PLATED OVER NICKEL ON CONTCAT AREA

HARDWARE: COPPER ALLOY, NICKEL PLATED

## SUGGESTED PCB LAYOUT



THIS SERIES FULLY CONFORMS TO THE EUROPEAN UNION DIRECTIVES 2011/65/EU FOR RoHS COMPLIANCY.

## **B57 CENTRONICS CONNECTOR**



EDAC INC TORONTO, ONTARIO CANADA

THESE DRAWINGS AND SPECIFICATIONS ARE THE PROPERTY OF EDAC INC..AND SHALL NOT BE REPRODUCED, OR COPIED OR USED AS THE BASIS FOR THE MANUFACTURE OR SALE OF APPARATUS WITHOUT WRITTEN PERMISSION.

SCALE: 1:1	SHEET 1 OF 1
CHECKED:	DATE:
DRAWN: C.B	DATE: June 17, 2020
ACAD REFERENCE NO.: B57	Assembly

**ISSUE** DRAWING NUMBER: B57 Assembly PART NUMBER: B57-150-622I302