629M/630M SERIES



Machined D-Sub Connectors: Right Angle, 0.370" (9.40mm) Footprint

Features:

- Two contact rows with 0.370"(9.40mm) footprint, right angle bend D-Sub with machined contacts
- 0.109"(2.77mm) contact spacing x 0.112"(2.84mm) row spacing
- Plug and receptacle in 9, 15, 25, 37 or 50 contact sizes
- Pin and socket contact mating design with P.C. tail termination
- Metal shell provides EMI/RFI shielding, plug shell indents provide grounding and additional mating
- Grounding features include brackets with boardlock for exceptional retention to P.C. board
- Mounting options for panel mount or connector mating include through hole, threaded inserts and threaded standoffs
- Insulation housings are offered in different colors: black, white, green and blue
- D-shaped connector mating outline provides polarization



Specifications:

Insulator Material	PA6T, UL 94V-0, Color: Black, White, Blue or Green		
Contact Material	Precision Machined Copper Alloy		
Contact Plating	Gold Plating over Nickel All Over		
Shell Material	Nickel Plated Steel (Optional Tin Plating)		
Current Rating	5 amps		
Contact Resistance	10 Milliohms maximum		
Dielectric Withstanding Voltage	5000 megaohms minimum		
Insulation Resistance	1000 V AC rms at Sea Level		
Operating Temperature	-55°C To +125°C		

Ordering Code:

629-M25-240-BN3

SERIES: -629: PLUG (PIN) 630: RECEPTACLE (SOCKET) M: MACHINED CONTACTS NO. OF CONTACTS: -09 - 9 CONTACTS 25 - 25 CONTACTS 15 - 15 CONTACTS 37 - 37 CONTACTS 50 - 50 CONTACTS **CONTACT FINISH CODE: -**2 - GOLD FLASH PLATING 3 - 15 MICROINCHES OF GOLD PLATING 6 - 30 MICROINCHES OF GOLD PLATING CONTACT CODE: -40 - 0.370" (9.40MM) FOOTPRINT R/A PC TAIL

MOUNTING & GROUNDING OPTIONS:

- 1 Ø.120"(Ø3.05) THROUGH HOLE
- 2 4-40 UNC INSERT
- 3 4-40 UNC INSERT + STABILIZER PCB + BOARDLOCKS
- 4 4-40 UNC INSERT + STABILIZER PCB + Ø.126"(Ø3.20) HOLE
- 5 4-40 UNC STANDOFF + STABILIZER PCB + BOARDLOCKS
- 6 4-40 UNC STANDOFF + STABILIZER PCB + Ø.126"(Ø3.20) HOLE

SHELL PLATING CODE:

N - NICKEL

T - TIN

HOUSING MATERIAL CODE:

B - BLACK

W - WHITE

G - GREEN

L - BLUE





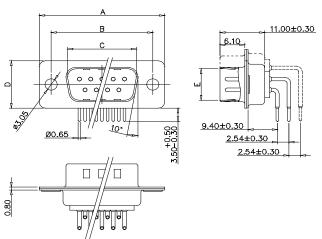


629M/630M SERIES



Machined D-Sub Connectors: Right Angle, 0.370" (9.40mm) Footprint





С

16.90

25.25

38.95

55.40

52.80

12.50

12.50

12.50

12.50

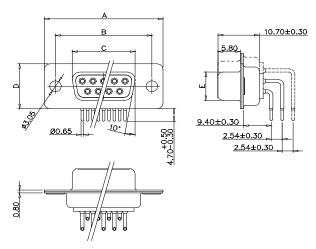
15.30

E	
8.30	
8.30	
8.30	

8.30

11.15

RECEPTACLE



No. of Pos.	А	В	С	D	E
09	30.80	25.00	16.30	12.50	7.90
15	39.20	33,30	24.60	12.50	7.90
25	53.05	47.05	38.40	12.50	7.90
37	69.40	63.50	54.80	12.50	7.90
50	67.00	61.00	52.20	15.30	10.90

MOUNTING & GROUNDING OPTIONS:

25.00

33.30

47.05

63.50

61.00

CODE - 1

No. of Pos.

09

15

25

50

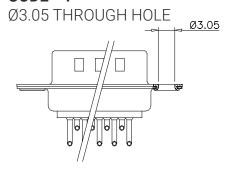
30.80

39.20

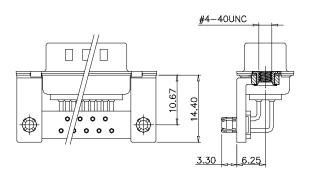
53.05

69.40

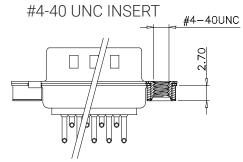
67.00



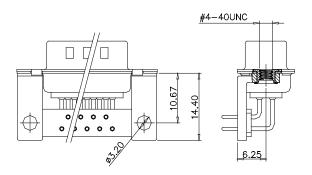
CODE - 3 #4-40 UNC INSERT + STABILIZER PCB + BOARDLOCKS



CODE - 2



CODE - 4 #4-40 UNC INSERT + STABILIZER PCB + Ø3.20 HOLE









629M/630M SERIES

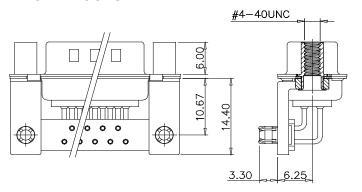


Machined D-Sub Connectors: Right Angle, 0.370" (9.40mm) Footprint

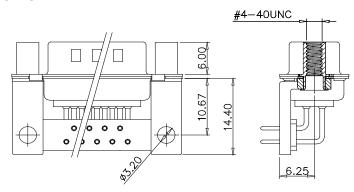
MOUNTING & GROUNDING OPTIONS:

CODE - 5

#4-40 UNC INSERT + STABILIZER PCB + BOARDLOCKS

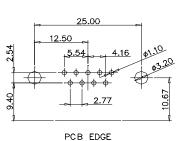


CODE - 6 #4-40 UNC INSERT + STABILIZER PCB + Ø3.20 HOLE

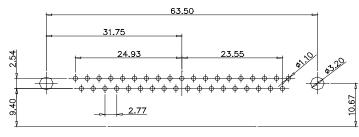


RECOMMENDED PCB LAYOUT



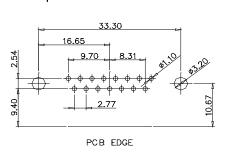






PCB EDGE

15 pos



50 pos

